

SCHOOL BOARD WORKSHOP FOR LONG-TERM FACILITIES PLANNING April 19, 2023







VISION

The School District of Reedsburg will provide a world-class educational experience to all students at all levels, inspiring creativity, innovation, and a desire to achieve greatness.

Success Criteria for Tonight's Workshop

- 1. Debrief what we learned from the recent Staff & Community Information and Focus Group sessions.
- 2. Discuss how this feedback guides next steps in the long-term facilities planning process:
 - a. Are there scenarios that can be eliminated?
 - b. Can we narrow scenarios for final exploration?
 - c. What information do you need in May to help you select a "destination" in June?
- Learn more about high level financial strategies associated with potential future borrowings.
- 4. Leave with common messaging and understanding about what we learned from the community and staff and the next steps in the work.



Round 2: Focus Groups Engagement

- Admin Team & Staff Wednesday, March 15, 2023
 - 9 + 11 participants
- Community Tuesday, March 21, 2023
 - 15 participants
- Community Wednesday, March 29, 2023
 - 17 participants





53 Total Participants



Board Engagement/Key Questions

What did we learn from the community & staff and how does this guide long-term facilities planning?

What does the next 30 years look like for Reedsburg?

- How many buildings?
- What grades do they serve?
- How many students should each building serve?

Reedsburg Focus Group Themes - Google Docs

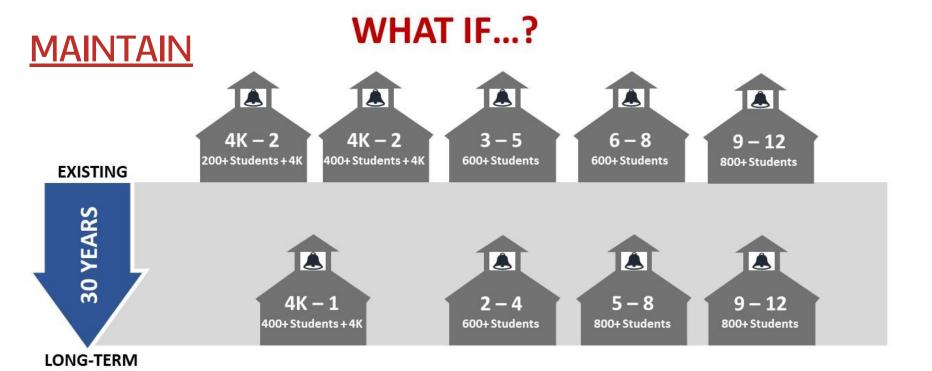


WHAT IF...?



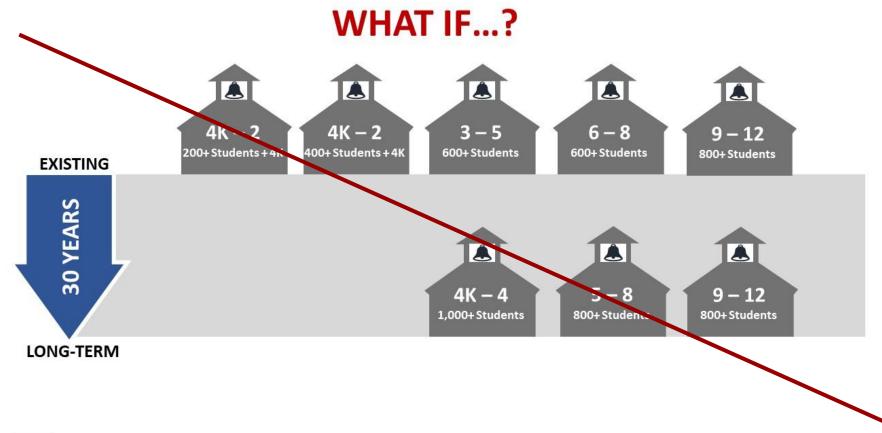






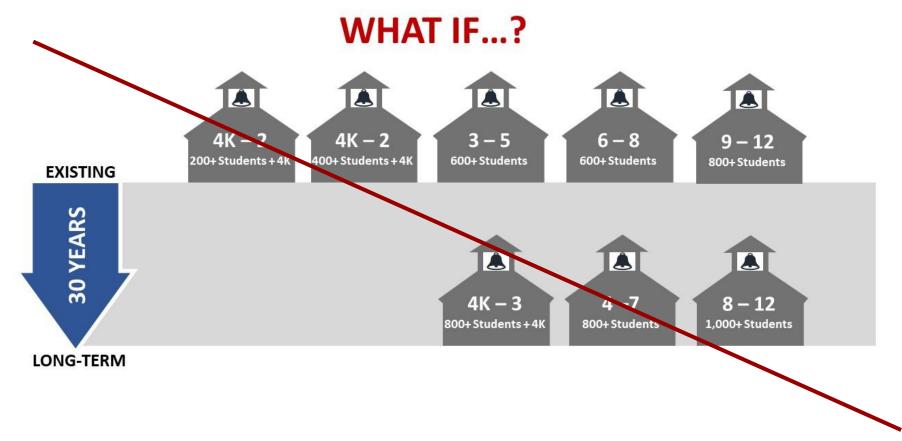






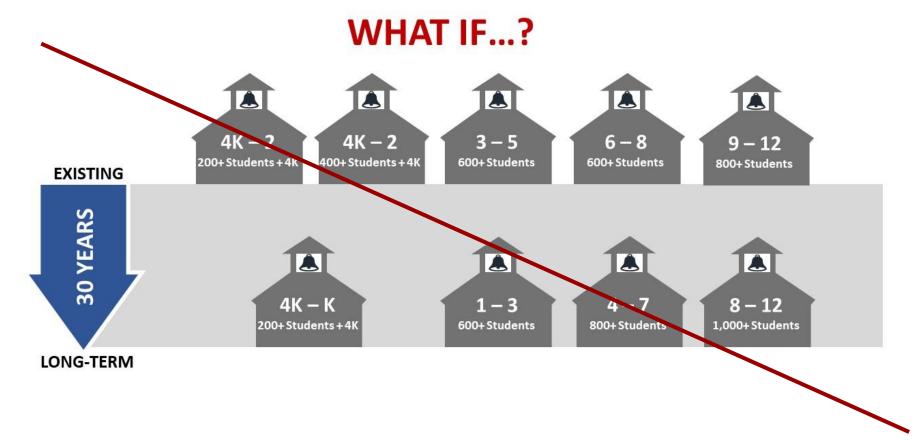






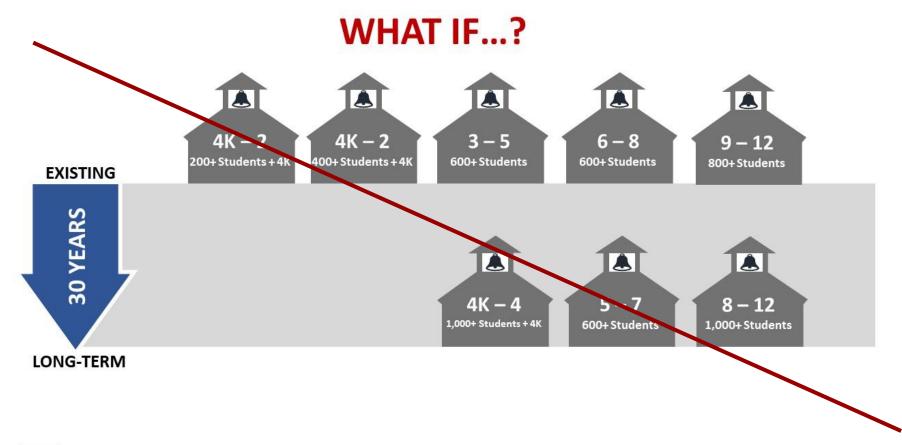
















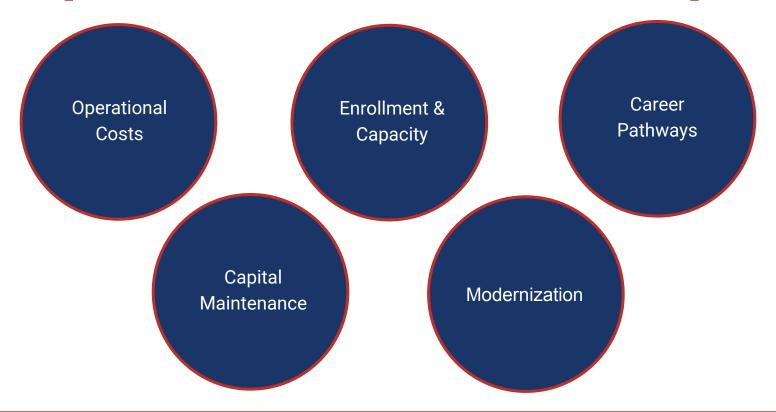
Next Steps

Preparing the Board for Consensus Work in May

- Review current scenarios still in play (Scenario #1 and several hybrids of Scenario #1 based on focus group feedback).
- Identify scenarios for detailed analyses to be presented in May.



Key Factors/Filters for Further Scenario Analysis





update	d	2022 120	8										Signifi		er Capacity		(-151 &	
SD of Reedsh	of Reedsburg: Long-Term Facilities Planning													Und		(-26 to -150)		
JD OI INCUASE	uig .	LOII	5 14		4011101	C3 1 1	aiiiii	'6						With		(+/- 25)	1	
Option	Do No	Do Nothing												Ov	er Capacity		(+26)	
	DO NO	cining		1							Indicate	s Year Data	Taken Dire	ctly From I	MD Roffers			
		F	nrollm	nt Proj	iections	Based	on MD	Roffers	03.21.	2022 St								
Grade Configuration & Current	2021-	2022-	2023	2024-	2025-	2026-	2027-	2028-	2029-	2030-	2031-	2032-	2033-	2034-	2035-			
Capacity	2022	2023	2024	2025	2026	2027	2028	2029	2030	2031	2032	2033	2034	2035	2036			
								-										
EC																		
All 4K	144	155	166	166	166	166	167	168	169	170	170	170	170	170	170			
Half 4K	72	78	83	83	83	83	83.5	84	85	85	85	85	85	85	85			
Half of Half 4K	36	39	42	42	42	42	42	42	42	43	43	43	43	43	43	2+ sections 2036		
K-2 Enrollment	505	515	526	531	535	541	547	553	560	565	568	571	574	577	580			
Per Grade K-2	168	172	175	177	178	180	182	184	187	188	189	190	191	192	193	9+ sections 2036		
3-5 Enrollment	511	514	517	527	536	542	548	554	560	566	569	573	576	579	582			
Per Grade 3-5	170	171	172	176	179	181	183	185	187	189	190	191	192	193	194	8+ sections 2036		
6-8 Enrollment	583	574	566	556	547	551	556	560	565	569	575	582	589	595	602			
Per Grade 6-8	194	191	189	185	182	184	185	187	188	190	192	194	196	198	201	8 classrooms 2036		
9-12 Enrollment	896	910	924	919	914	900	885	870	855	841	844	847	851	854	857			
Per Grade 9-12	224	228	231	230	229	225	221	218	214	210	211	212	213	214	214	8+ classrooms 2036		
(4K-2) Enrollment/Projection	541	554	568	573	577	583	589	595	602	608	611	614	617	620	623	Enrollment/Projection	WE	207 (3+ section
553 Capacity (90%)	553	553	553	553	553	553	553	553	553	553	553	553	553	553	553	Capacity	PE	346 (6 section)
(3-5) Enrollment/Projection	511	514	517	527	536	542	548	554	560	566	569	573	576	579	582	Enrollment/Projection		
559 Capacity (90%)	559	559	559	559	559	559	559	559	559	559	559	559	559	559	559	Capacity		(9 section)
(6-8) Enrollment/Projection	583	574	566	556	547	551	556	560	565	569	575	582	589	595	603	Enrollment/Projection		
589 Capacity (75%)	589	574 589	589	589	589	589	589	589	589	589 589	589	582 589	589 589	589	602 589	Capacity		
(9-12) Enrollment/Projection	896	910	924	919	914	900	885	870	855	841	844	847	851	854	857	Enrollment/Projection		
1112 Capacity (80%)	1112	1112	1112	1112	1112	1112	1112	1112	1112	1112	1112	1112	1112	1112	1112	Capacity		



updated		2022 120											Significa		r Capacity		(-151 & r	
SD of Reedsb	ıırσ	Lon	g-Te	rm Faci	lities	Dlan	ning								r Capacity		(-26 to -1	.50)
or needsb	uig	. LUII	g-1C	IIII raci	lities	riaii	iiiiig							Withi	n Capacity	-	(+/-25)	100
	_					10								Ove	r Capacity		(+26)	
	Repla	Replace Webb with New 6-8 Middle School Indicates Year Data Taken Directly From MD Roffers																
															offers			
			Enroll	ment Proje	ctions E	Based o	n MD R	offers 0	3.21.20)22 Stu	dy - Ope	en Enro	lment I	n				
Grade Configuration &	2021-	2022-	2023-		2025-	2026-	2027-	2028-	2029-	2030-	2031-	2032-	2033-	2034-	2035-			
Current Capacity	2022	2023	2024	2024-2025	2026	2027	2028	2029	2030	2031	2032	2033	2034	2035	2036			
EC																		
All 4K	144	155	166	166	166	166	167	168	169	170	170	170	170	170	170			
Half 4K	72	78	83	83	83	83	83.5	84	85	85	85	85	85	85	85			
Half of Half 4K	36	39	42	42	42	42	42	42	42	43	43	43	43	43	43	2+ sections 2036		
K-2 Enrollment	505	515	526	531	535	541	547	553	560	565	568	571	574	577	580		1	
Per Grade K-2	168	172	175	177	178	180	182	184	187	188	189	190	191	192	193	9+ sections 2036		
3-5 Enrollment	511	514	517	527	536	542	548	554	560	566	569	573	576	579	582			
Per Grade 3-5	170	171	172	176	179	181	183	185	187	189	190	191	192	193	194	8+sections 2036		
6-8 Enrollment	583	574	566	556	547	551	556	560	565	569	575	582	589	595	602	O SECTIONS 2000	1	
Per Grade 6-8	194	191	189	185	182	184	185	187	188	190	192	194	196	198	201	8 classrooms 2036		+
9-12 Enrollment	896	910	924	919	914	900	885	870	855	841	844	847	851	854	857	0 (18331001113 2030	1	-
Per Grade 9-12	224	228	231	230	229	225	221	218	214	210	211	212	213	214	214	8+ classrooms 2036		-
rei diade 5-12	224	220	231	250	223	225	221	210	214	210	211	212	215	214	214	07 (1855) 001115 2030		+
(4K-2) Enrollment/Projection	541	554	568	573	577	583	589	595	602	608	611	614	617	620	623	Enrollment/Projection	WE	207 (3+ section
553 Capacity (90%)	553	553	553	553	553	553	553	553	553	553	553	553	553	553	553	Capacity	PE	346 (6 section
222 0202014 (2010)											222					оориску	-	S 10 to section
(3-5) Enrollment/Projection	511	514	517	527	536	542	548	554	560	566	569	573	576	579	582	F11/B:		
559 Capacity (90%)	559	514	517	559	559	559	548 559	559	559	559	559	559	559	559	582 559	Enrollment/Projection		(9 section)
555 Capacity (50%)	. 222	. 222	. 222	222	כככ	222	222	222	222	222	222	222	222	222	222	Capacity		(5 Section)
(6-8) Enrollment/Projection	583	574	566	556	547	551	556	560	565	569	575	582	589	595	602	Enrollment/Projection		
589 Capacity (75%)	589	589	589	589	589	589	679	679	679	679	679	679	679	679	679	Capacity		
(9-12) Enrollment/Projection	896	910	924	919	914	900	885	870	855	841	844	847	851	854	857	Enrollment/Projection		+
1112 Capacity (80%)	1112	1112	1112	1112	1112	1112	1112	1112	1112	1112	1112	1112	1112	1112	1112	Capacity		
2222 00000117 (00007																COPCCITY		
				3 t t 6														
				Nov 2024 Referendum: New 6-8 MS on District Dwned Property for 679 Students			Σ											
				E G P			new 6-8											
				24 Refer 8 MS on Property Students			3											
				S S S S			2											
		1 8		St P St St			<u>6</u>											
		1 8		2 2 2			Occupy											
				Nov 2024 Referendum: New 6-8 MS on District Owned Property for 679 Students			U											
															<u> </u>			
																	ļ	
	C	alculat	ions ar	e depende	nt on	actual s	tudent	enrolle	ment a	nd show	uld be i	update	dannu	ally				


New MS for Grades 6-8

updated		2023 04											Significa	ntly Under			(-151 &	
SD of Reedsbi	ırg .	Long	-Ter	m Facili	ties	Plann	ing								Capacity		(-26 to -	150)
JD OI NECUSDI	uig.	LUITE	5-101	iii i aciii	ties	Idili	IIIIB								Capacity		(+/- 25)	
														Over	Capacity		(+26)	
	Repla	ce Web	b with I	New 5-8 Mid	die Scho	ool		T										
														From MD R	offers			
			Enrolln	nent Projec	tions B	ased or	n MD Ro	offers C	3.21.20	022 Stu	dy - Op	en Enro	Ilment	In				
Grade Configuration &	2021-	2022-	2023-		2025-	2026-	2027-	2028-	2029-	2030-	2031-	2032-	2033-	2034-	2035-			
Current Capacity	2022	2023	2024	2024-2025	2026	2027	2028	2029	2030	2031	2032	2033	2034	2035	2036			
EC	•																	
All 4K	144	155	166	166	166	166	167	168	169	170	170	170	170	170	170		1	
Half 4K	72	78	83	83	83	83	83.5	84	85	85	85	85	85	85	85		•	
Half of Half 4K	36	39	42	42	42	42	42	42	42	43	43	43	43	43	43	2+sections 2036		
K-2 Enrollment	505	515	526	531	535	541	547	553	560	565	568	571	574	577	580	2 - 200013 2000	1	
Per Grade K-2	168	172	175	177	178	180	182	184	187	188	189	190	191	192	193	9+ sections 2036	-	
	•	ò		·			å	·				å				or sections 2056	ł —	
3-5 Enrollment	511	514	517	527	536	542	548	554	560	566	569	573	576	579	582			-
Per Grade 3-5	170	171	172	176	179	181	183	185	187	189	190	191	192	193	194	8+ sections 2036	ļ	
6-8 Enrollment	583	574	566	556	547	551	556	560	565	569	575	582	589	595	602		Į.	
Per Grade 6-8	194	191	189	185	182	184	185	187	188	190	192	194	196	198	201	8 classrooms 2036		
9-12 Enrollment	896	910	924	919	914	900	885	870	855	841	844	847	851	854	857		Į	
Per Grade 9-12	224	228	231	230	229	225	221	218	214	210	211	212	213	214	214	8+ classrooms 2036		
(4K-2) Enrollment/Projection	541	554	568	573	577	583	(4K-1) 406	411	416	419	421	423	425	427	429	Enrollment/Projection	WE	207 (4 section
553 Capacity (90%)	553	553	553	553	553	553	553	553	553	553	553	553	553	553	553	Capacity	PE	346 (8 section
333 capacity (30%)	333	333			333	- 222	(2-4)		. 222		: 222			, ,,,,	222	Сарасиу		340 (0 Section
(3-5) Enrollment/Projection	511	514	517	527	536	542	548	554	560	566	569	573	576	579	582	Enrollment/Projection		-
559 Capacity (90%)	559	559	559	559	559	559	559	559	559	559	559	559	559	559	559	Capacity		(9 section)
JJJ Capacity (JOX)							(5-8)		222				222	333	333	Сараску		(5 Section)
(6-8) Enrollment/Projection	583	574	566	556	547	551	739	745	752	758	765	773	781	788	796	Enrollment/Projection		
589 Capacity (75%)	589	589	589	589	589	589	850	850	850	850	850	850	850	850	850	Capacity		-
303 Capacity (7370)	363	202	202	303	202	202		030	030	030	. 030	030	030	630	030	Сарасну	į	
							(9-12)											-
(9-12) Enrollment/Projection		910	924	919	914	900	885	870	855	841	844	847	851	854	857	Enrollment/Projection	n	
1112 Capacity (80%)	1112	1112	1112	1112	1112	1112	1112	1112	1112	1112	1112	1112	1112	1112	1112	Capacity		
	ļ			e t R										= 8				
				District for 89			5-8 MS							Referendum: Prairie Ridge mediate				
				Nov 2024 Referendum: New 58 MS on District Dwned Property for 850 Students			Occupy new 5							Nov 2034 Referendum: Addition to Prairie Ridge Intermediate				
	C-	loula#i	one 250	depender		ctual c	tudant	enroll	nont -	nd sha	uld be	undata	d ann	ually				

New MS for Grades 5-8

ORIGINAL

WHAT IF...?





Scenario: 1




modern learning and continued maintenance at

Pineview.

NEW

WHAT IF...?



Design to elevate people's potential

wing and continued maintenance

9 - 12800+Students

9 - 12

Eventual improvements for maintenance, modern learning, and career tech.

Scenario: 1a



replacement or more


remodeling/addition for modern learning and continued maintenance at Pineview. This would be needed in the near future per enrollment

significant

projections.

NEW

WHAT IF...?



continued maintenance



Scenario: 1b




modern learning and continued maintenance at

Pineview.

NEW

WHAT IF...?

















Â







LONG-TERM Eventual school replacement or significant remodeling/addition for modern learning and continued maintenance at Westside. This would be needed in the near future per enrollment

Eventual school replacement or significant remodeling/addition for modern learning and continued maintenance at Pineview This would be needed in the near future per enrollment projections.

Eventual classroom additions to each grade wing and continued maintenance.

Replacement school

Eventual improvements for maintenance, modern learning, and career tech.



Design to elevate people's potential

Scenario: 1c



projections.

Board Engagement/Key Questions

Next Steps

- Are there scenarios that can be eliminated?
- Can we narrow scenarios for final exploration?
- What information do you need in May to help you select a "destination" in June?



Next Steps on this "Road Trip": January - June 2023

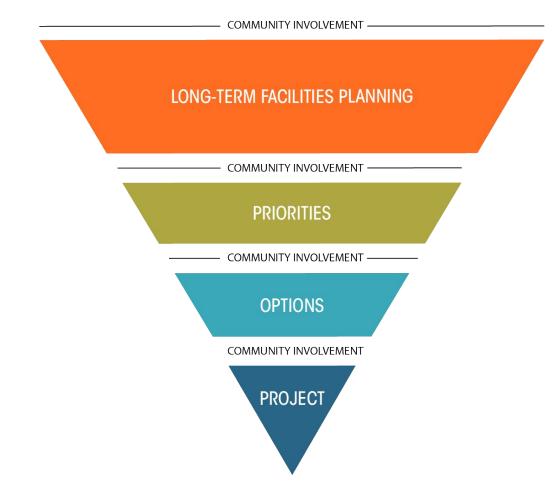


Long-Term Facilities Planning Schedule: Closer Look at January - June 2023 Road Trip

Updated 4/13/23

January 2023	February & March 2023	April & May 2023	June 2023
Board Workshop (Jan. 11th)	Board Workshop (Feb. 1st)	Board Workshop (s) - One Each Month	Board Meeting - June 19
Share initial analyses (graphics only) of the "destination" ideas brainstorm activity from 12/14 workshop, ask for clarity/priority on "first need" Kraemer presents an overview of the current construction market, along with an updated FCA cost summary Establish high level connection to 10-Year Capital Plan, establishing Fund 46 before the end of June 2023, other funding options Share Focus Group strategy, structure, logistics, promo plan, gather input on questions	Review updated "destination" brainstorming work Connect teaching & learning initiative to long-term facilities planning Career Pathways Collaborative Practices Future of Loganville Share Modern Learning Environments presentation and recent project examples from across the state & country Review upcoming Community Informational Sessions and Focus Group content, details, promotion strategy Community & Staff Information Sessions at Webb MS (Feb. 15 & 21) Present background on Strategic Plan & Long-Term Facilities Planning Journey Share current state of facilities with high level FCA cost summary update Share connection between teaching & learning and modern learning environments Share approach and explain what long-term facilities planning and how grade level configurations impact potential solutions Identify key topics for discussion & dialogue Brief survey to help inform Focus Group conversations Board Workshop (March 8th) Community & Staff Focus Groups (Mar. 21 & 29) Mid-March 2023 - Offer Multiple Small Group Sessions - Mostly Listening! Brief recap of info shared in Round 1 Share survey feedback, ask follow questions Share preliminary scenarios/destinations	April 19th Review & discuss a summary of focus group data & feedback What did we learn from the community & staff and how does this guide facilities planning? Are there scenarios we can eliminate? Can we narrow scenarios for final exploration? Discuss high level financial perspective associated with potential future borrowings (Wisconsin Public Finance Professional/Carol Wirth) Update on Fund 46 resolution and 10-Year Capital Projects Plan May 24th Discuss identified strengths and challenges associated with each scenario identified for final exploration in April. Come to consensus on the long-range scenario (# of buildings and grade configurations) to be considered for approval in June. Brainstorm key communication points to be included in the June Board presentation. Present draft resolution to establish Fund 46 and the 10-Year Capital Projects Plan (to be considered for approval at the June meeting). Outline schedule for the next six months, with a light break over the summer.	Take Action on recommended Long-Term Facilities Plan









Presentation by Wisconsin Public Finance Professionals
Carol Wirth, President

Sharing Focus Group Key Themes & Next Steps

- District Website
- Emails to Staff & Parents
- Monthly District & School Newsletters
- District Social Media Channels
- Local Media Newspaper, TV, Livestream, & Radio





Success Criteria for Tonight's Workshop - Did We?

- ✓ Debrief what we learned from the recent Staff & Community Information and Focus Group sessions?
- ✓ Discuss how this feedback guides next steps in the long-term facilities planning process:
 - a. Are there scenarios that can be eliminated?
 - b. Can we narrow scenarios for final exploration?
 - c. What information do you need in May to help you select a "destination" in June?
- ✓ Learn more about high level financial strategies associated with potential future borrowings?
- ✓ Leave with common messaging and understanding about what we learned from the community and staff and the next steps in the work?



Key Takeaways from April 19th Workshop

- It was good to hear the input and see the high level of engagement from the community and staff focus group sessions. Stakeholders were thoughtful about solving needs and using a growth mindset while providing feedback.
- The building tours of Webb Middle School had a positive impact on the understanding district needs.
- The feedback from the scenarios was thoroughly discussed by the board. It was
 determined that the consensus of feedback from the sessions would be similar even
 with a larger turnout.
- The Board continues to make forward progress on this work, and continues to be on track for a June decision on the long-range direction for facilities.



Key Takeaways from April 19th Workshop

- The board came to a consensus to explore scenarios 1 and 1B further during the May Board Workshop. Prior to the next workshop, a space program for a 5-8 school, a utilization analysis for PRI and Pineview as 4K-4 schools, a utilization analysis for Pineview as a 4K-1 school, and an enrollment/capacity spreadsheet for scenario 1B will all be completed as part of the further review of scenarios 1 and 1B.
- Messaging will need to be developed around the scenario options and about what the next steps are in the long-term facilities planning process.



